The Italian Pilot on the Licensed Shared Access in the 2.3-2.4 GHz band Presentation of the results

Rome, 23rd September 2016

The Pilot on Licensed Shared Access in Italy

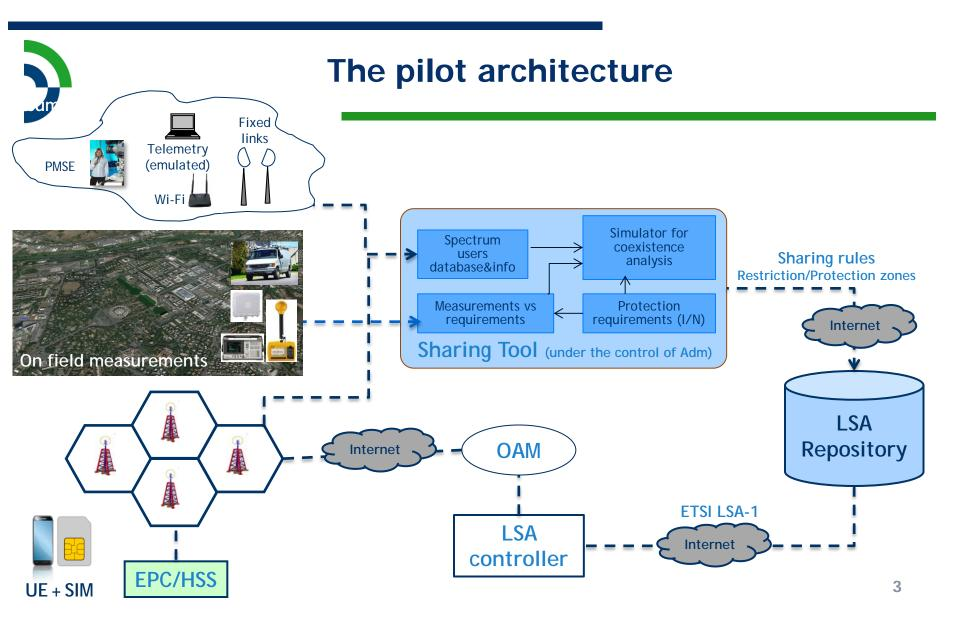
Measurement campaigns and main results – Part 1



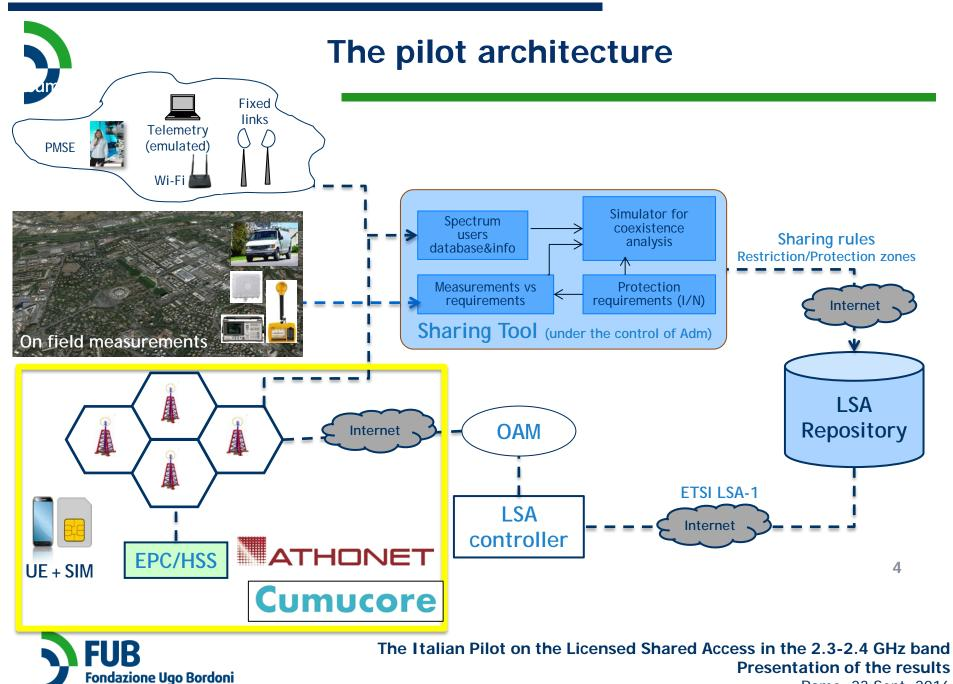
Doriana Guiducci Fondazione Ugo Bordoni Technical Coordinator of the LSA Pilot

Pilot leaders and partners



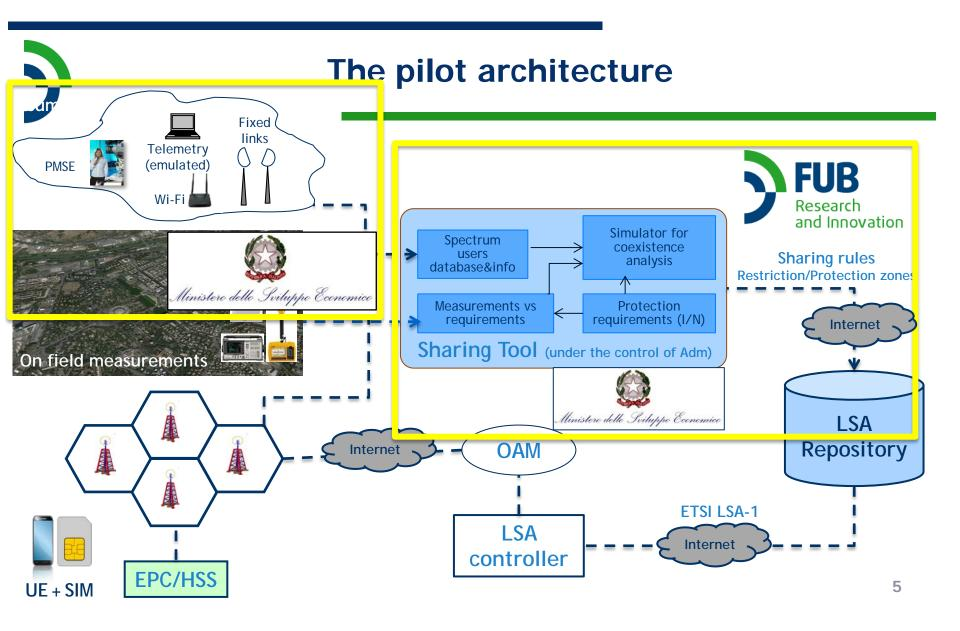




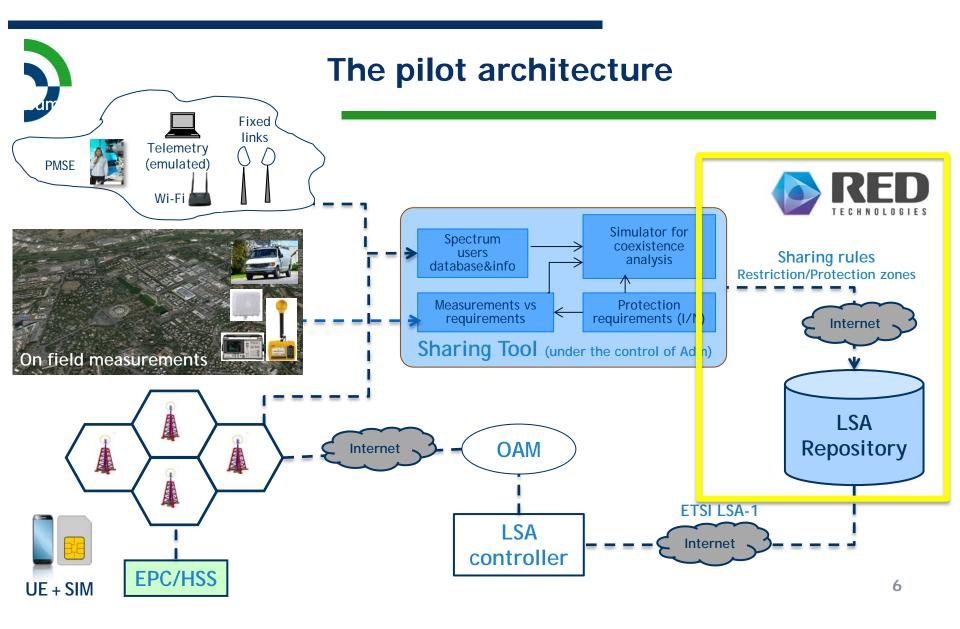


Research and Innovation

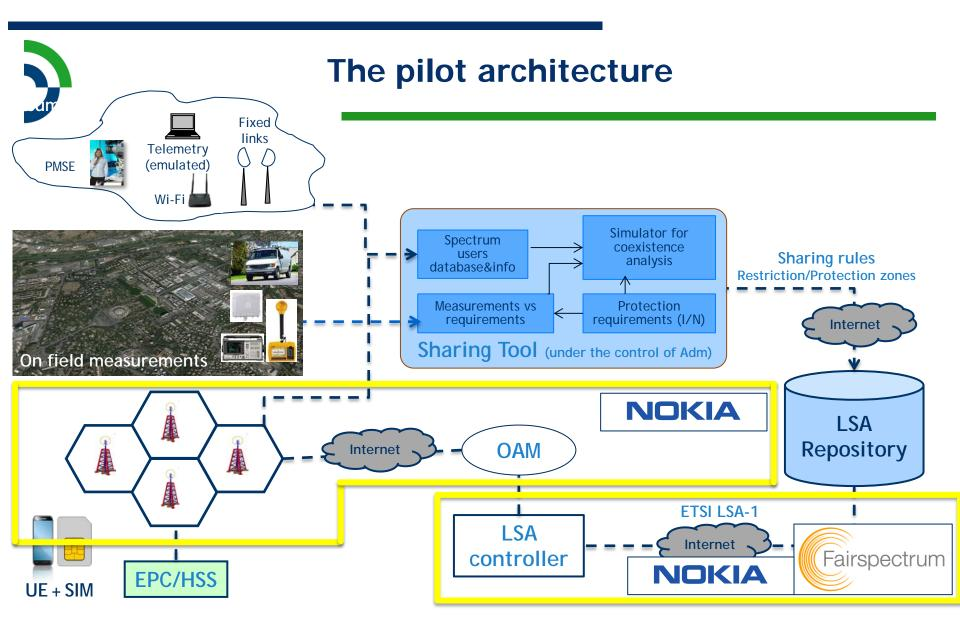
Rome, 23 Sept 2016











FUB Fondazione Ugo Bordoni Research and Innovation

Outdoor BSs



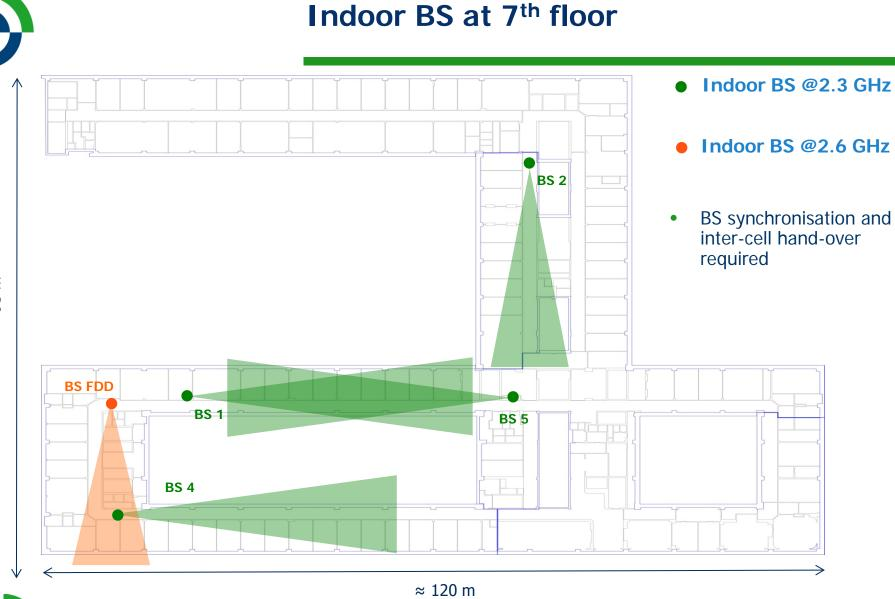
- Outdoor coverage is obtained through
 2 outdoor cells placed on the building rooftop.
- BS properly located to allow coexistence with equipment on the rooftop
- BS synchronisation and inter-cell hand-over required

Outdoor BS @ 2.3 GHz

The aerial view of the MISE Premises in Rome (EUR area)



3





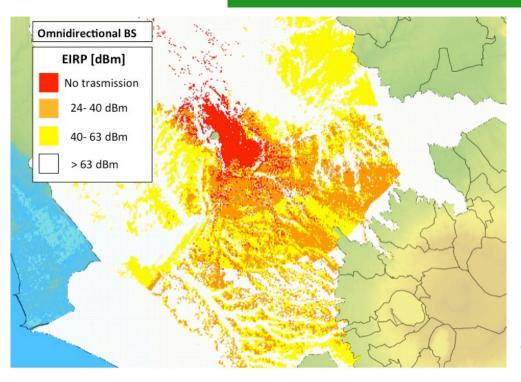
Protection criteria and requirements

"I/N" criterion. The value of the maximum permitted interference is defined in relation to the thermal noise floor. For example, for a target rise of 1 dB in the noise floor, the value of interference would need to be 6 dB below the thermal noise floor.

Parameter	Fixed Service	PMSE	Telemetry	
Receiver Noise Figure, NF [dB]	3.5	4	4	
Noise Floor[dBm]	-107.47	-100.95	-99.98	
I/N requirement[dB]	-10	-6	-6	
Maximum allowable	-117.47	-106.95	-105.98	
interference power, I _{max} [dBm]	-117.47	-100.95	-105.90	
Measurement bandwidth	2	8	10	
[MHz]				
Measurement height [m]	At victim Rx	3	15	



Example of a computed restriction zone



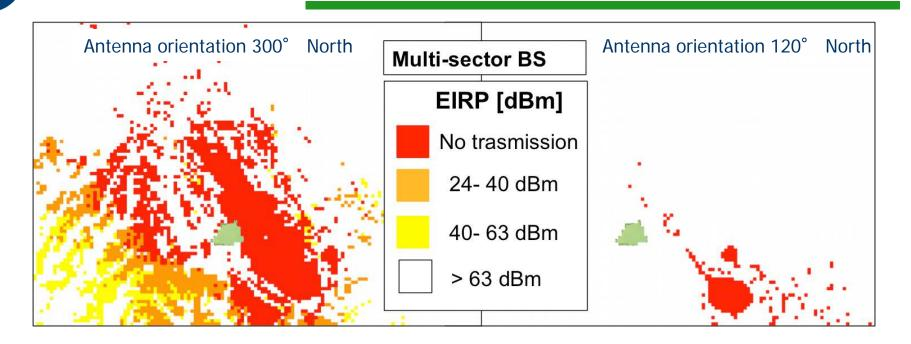
Restrictions and Exclusion Zones are computed to protect Fixed Service while complying with confidentiality constraints

EIRP restrictions become more stringent as colours from yellow turn to red.

- EIRP restrictions are computed considering all the potentially affected fixed links (co-channel and adjacent channel interference).
- Terrain profile is taken into account.



Restriction zones with multi-sector base stations



- Maximum permitted EIRP computed for each BS sector would lead to:
 - relaxation of the restrictions for sectors with a limited impact on the victim receivers
 - more flexibility in the deployment of the mobile system
 - increase of sharing opportunities



Restriction zones for different mobile network layouts

	No restriction	63-40 dBm	40-24 dBm	Exclusion
Macro h ≤ 30 m	64.50%	21.50%	11.20%	2.80%
Micro h ≤ 10 m	89.9 %	5.15 %	3.17 %	1.78 %
Femto h ≤ 6 m	96. 15 %	2.8 %	0.51 %	0.54 %
(indoor)				

Grey shaded boxes refers to unusual combination of EIRP and antenna height in typical network layouts

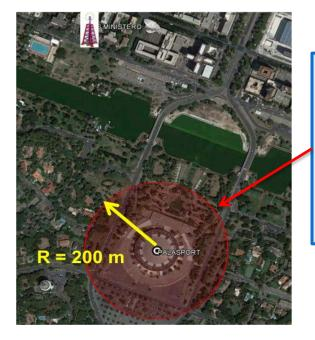
- Restrictions and exclusions conditions are less stringent considering micro or femto cells layout
- Different network layouts can increase sharing opportunity



>

PMSE and Telemetry: Protection Zones

PMSE (videolinks)



The mean field strength, within the protection zone, shall not exceed a defined value in dBµV/m/MHz at a defined receiver antenna height above ground level



Telemetry (emulated)





Verification of compliance

Various tests have been planned and executed within the LSA Pilot

Scope	Tests
Functional tests	Coverage (outdoor drive tests and indoor walk tests) EIRP pattern Hand-over Speed tests Channel preemption (evacuation time) Carrier power reduction
Regulatory compliance	Compliance with the sharing rules EMF exposure Propagation model



The Italian Pilot on the Licensed Shared Access in the 2.3-2.4 GHz band Presentation of the results Rome, 23 Sept 2016

* In progress

The Ministry's setup for drive tests




Measurement height equal to 1.8 m

Equipment

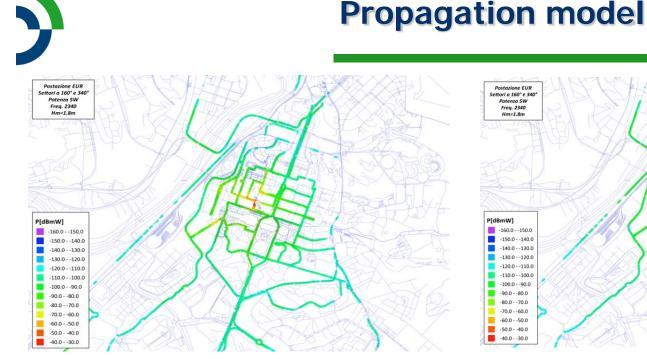
- Omnidirectional Antenna
- □ Cable Suhner sucoflex 100, total loss 1.5 dB @2340 MHz.
- Network analyzer R&S TSMW with software ROMES4
- Spectrum analyzer Anritsu
 MS2720T











Postazione EUR Settori a 160° e 340 Potenza 5W Freq. 2340 Hm=1.8n P[dBmW] -160.0 - -150.0 -150.0 - -140.0 -140.0 - -130.0 -130.0 - -120.0 -120.0 - -110.0 -110.0 - -100.0 -100.0 - -90.0 -90.0 - -80.0 -80.0 - -70.0 -70.0 - -60.0 -60.0 - -50.0 -50.0 - -40.0 -40.0 - -30.0

Measurements

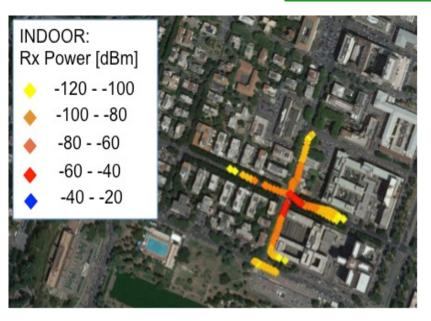
Simulations

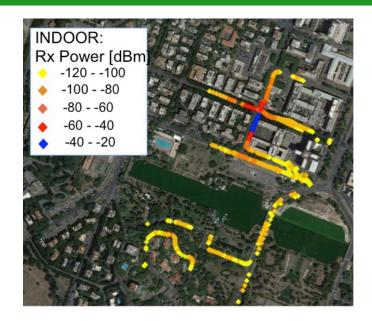
- A number of propagation models were adopted (ITU-R P.452, ITU-R P.1546, ITU-R P.526 (for diffraction effects), COST231...)
- The COST 231 model best fits the measurements with:
 - mean error as low as 2.35 dB
 - standard deviation equal to 9.37 dB





Drive tests: signal from indoor cells





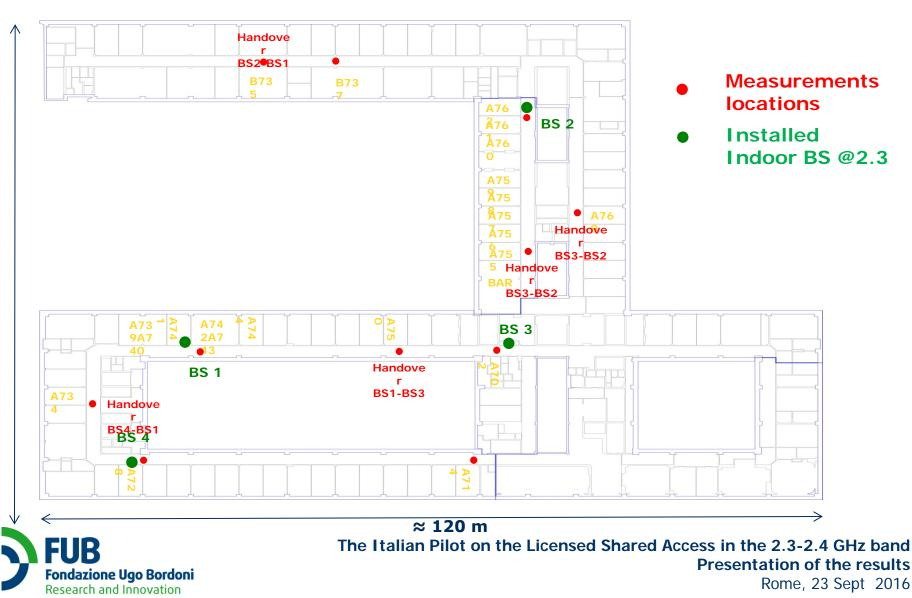
Indoor cell at the ground floor

Indoor cell at 7th floor

• Femto-indoor installations affect a very limited area in the surrounding of the Ministry's premises.

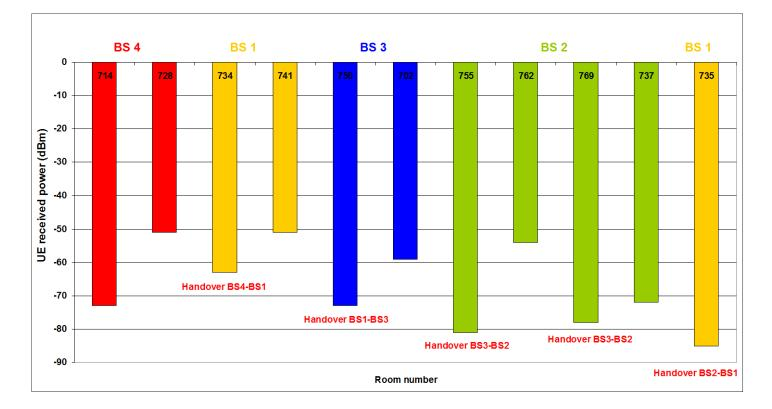


Speed tests and handover measurements in indoor





Handover results



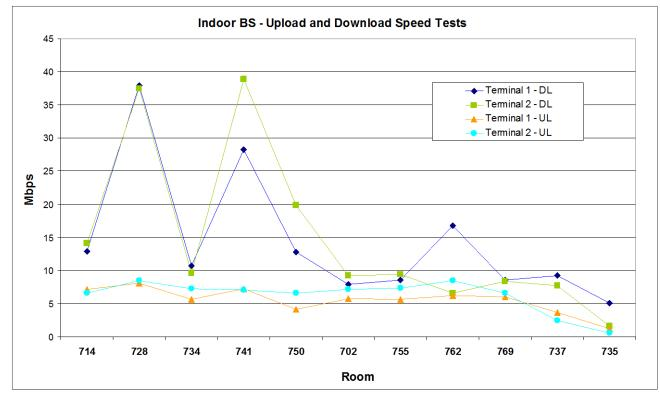
- Remarkable signal variability in the range 75 dBm to 50 dBm
- Handover test have been successfully completed and a hysteresis margin of about 10-15 dB can be inferred





Speed tests results

Upload and download bit rate (Mbps)



A strong fluctuation of the measured download bit rate has been registered in the different locations

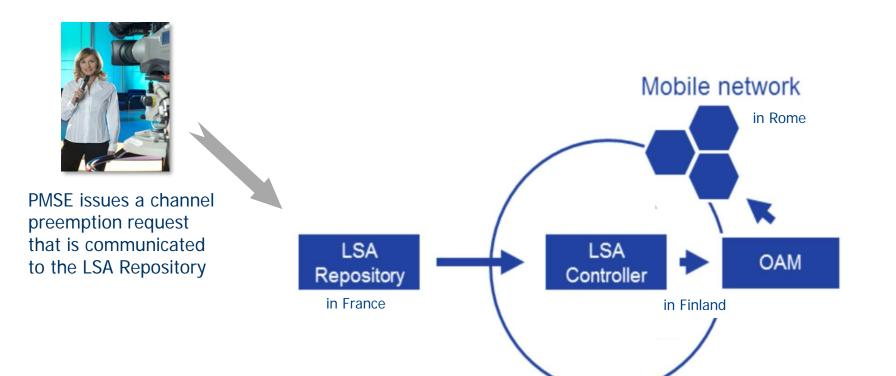
Upload speed is lower but more stable

FUB

Fondazione Ugo Bordoni

Research and Innovation

Channel preemption - Evacuation time



The evacuation time is the time needed to reconfigure the LTE network so to make the channel available for the PMSE user.

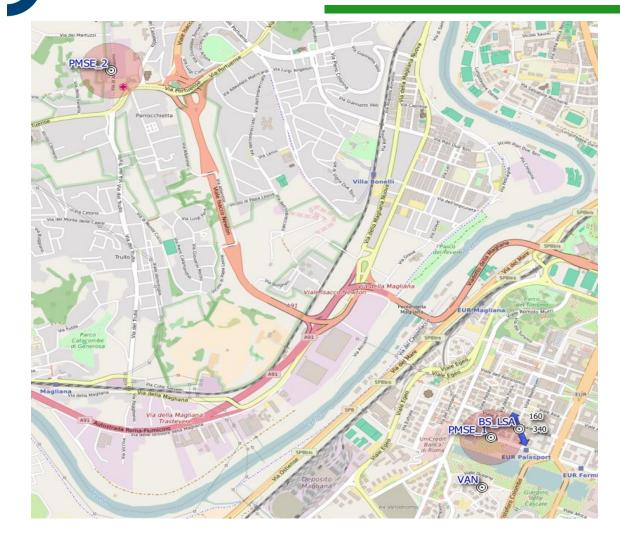
It has been measured from the moment when the LSA Repository receives the channel preemption requests to the momento when the LTE cells status is changed, meaning that the LSA Controller receives notification that cell operational status has changed.



The Italian Pilot on the Licensed Shared Access in the 2.3-2.4 GHz band Presentation of the results

Rome, 23 Sept 2016

PMSE locations for channel preemption tests



- Two test positions selected
- On-field measurements in support of the tests. Any variation the on outdoor signal could be Occasionally, detected. also the indoor signal was measured (i.e. if not obscured by outdoor signals).





The Ministry's mobile lab



Equipment

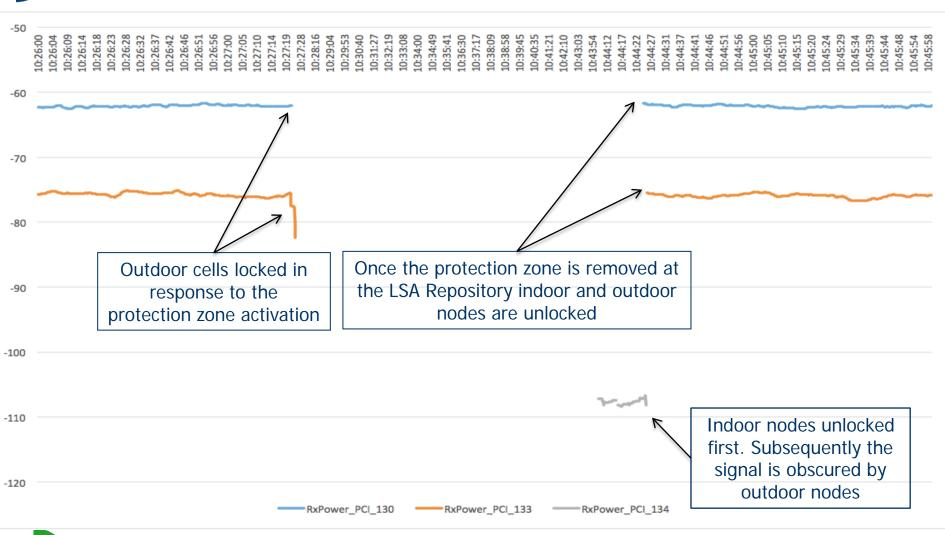
- Network analyzer R&S TSMW with software ROMES4
- Spectrum analyzer Anritsu MS2720T
- Test receiver R&S ESMD with software ARGUS

Measurement height up to 4.5 m





Test Case 1 – All cells locked

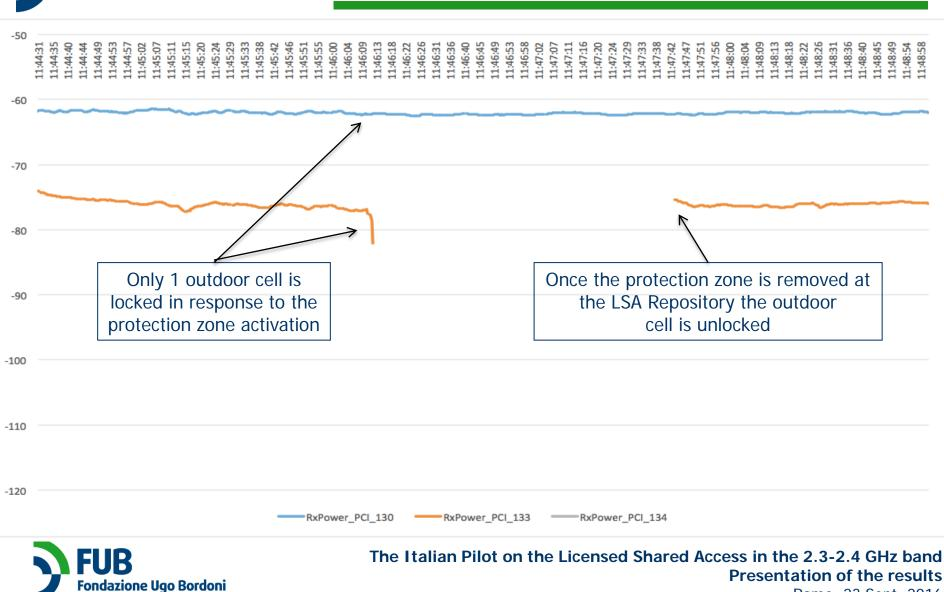






Research and Innovation

Test Case 2 – Only one sector locked

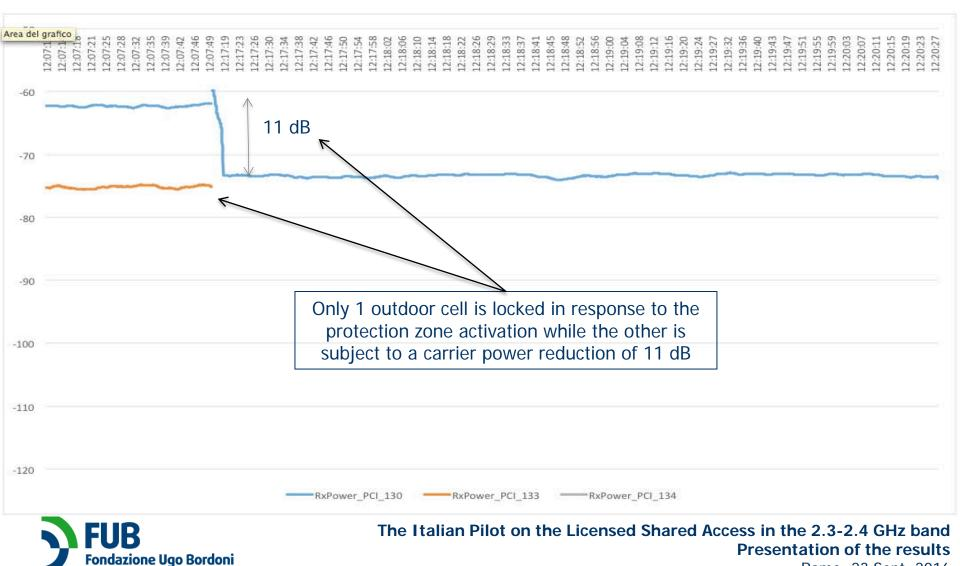


Rome, 23 Sept 2016



Research and Innovation

Test Case 3 – Carrier power reduction



Rome, 23 Sept 2016



Evacuation time assessment

- □ Measured evacuation time is always below 40 seconds
- The evacuation time does not depend on the activation/deactivation of carrier power reduction features.

Average Evacuation Time [s]			
Test case 1	36.716441		
Test case 2	35.778847		
Test case 3	35.646237		



Compliance with the sharing rules – Fixed Service

The MISE van was located next to a FS receiver in the area of Rome.(exact location is confidential).

- The sensitivity of the measurement equipment is adequate to verify I/N requirements.
- Although field predictions would indicate an interference level slightly below the target value (e.g. I/N < -6 dB), the measurement equipment could not detect any interference.
 - Unavoidable inaccuracies of predictions (e.g. due to unexpected severe obstruction of the propagation path which generally occurs in dense urban environments) play a significant role, against the need of detecting such low signals.



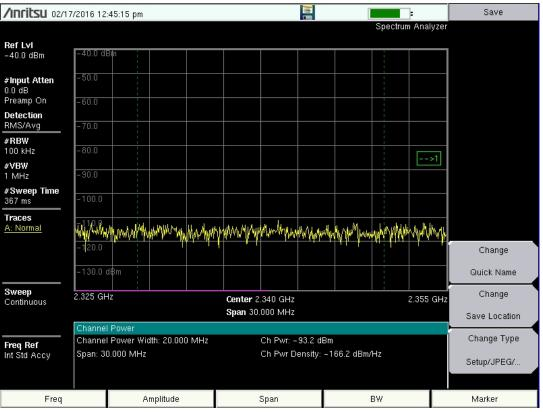
Measurements of the noise level

□ In the absence of the LTE signal, the Noise Floor was characterised to estimate how the measured values would differ from the noise floor levels for the various victim receivers (e.g. -101 dBm for PMSE in 8 MHz)

Measurements performed with the spectrum analyser:

- Poorer sensitivity wrt the network analyser used to measure interfering LTE signals.
- At the observed location the measured noise floor was "only" -93.2 dBm.
- Equipment sensitivity was reached but values are still far from the victim receiver noise floor.

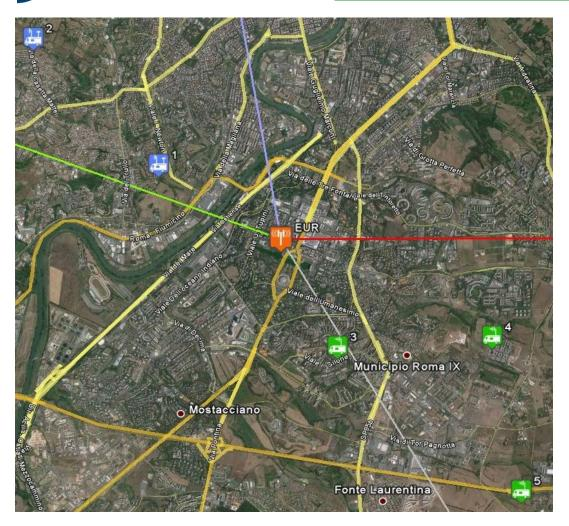




The Italian Pilot on the Licensed Shared Access in the 2.3-2.4 GHz band Presentation of the results

Rome, 23 Sept 2016

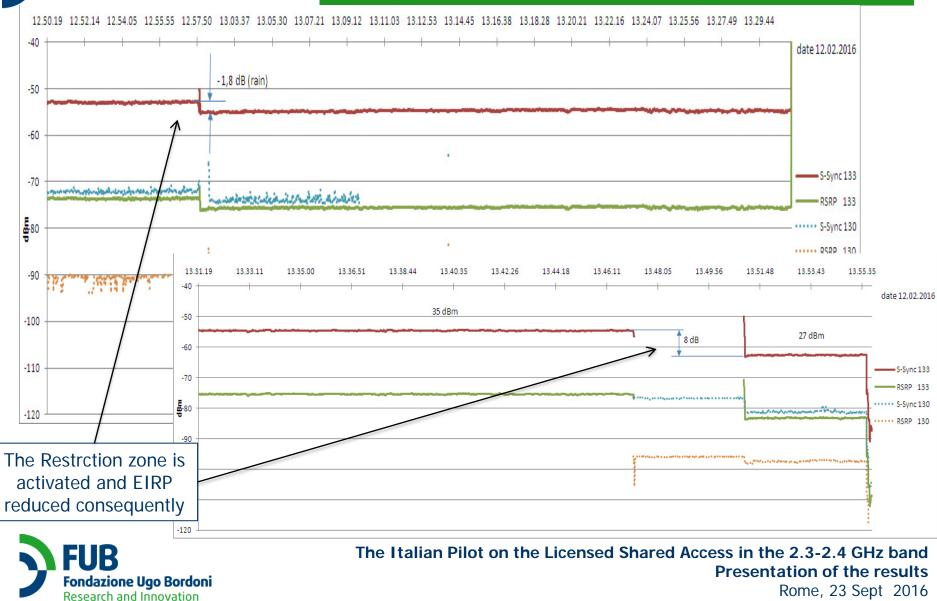
Measurement locations for tests on FS



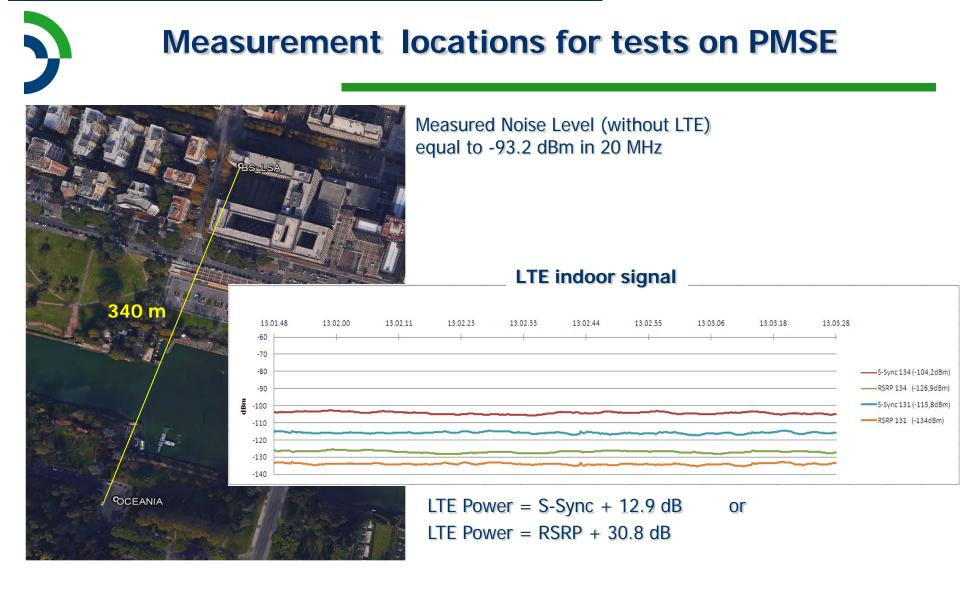
Compliance with the I/N requirements was verified by assessing the system response to the application of the restrictions needed to protect the FS.



Compliance with the BS



Rome, 23 Sept 2016

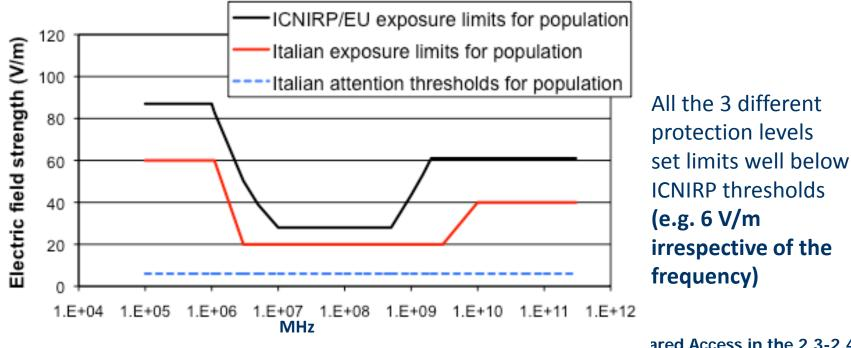






The Italian law is based on 3 different protection levels, expressed in terms of radiometric quantities (e.g. average effective electric field):

- > Exposure levels, aimed at ensuring protection against acute health effects
- > Attention thresholds for the protection against possible long-term effects
- > Quality targets, which realises, in fact, the prudent avoidance approach








EMF Exposure Measurement

LTE BSs operated in test mode







- The Italian LSA pilot is the first experiment on a large scale to assess technical and regulatory feasibility of licensed spectrum sharing in 2.3-2.4 GHz band through a realistic indoor and outdoor deployment
- The testbed for LSA was realised in compliance with standards as well as European and national regulatory framework.
- Coexistence of LTE systems operating under LSA with incumbent uses has been demonstrated as feasible, applying proper sharing rules also verified with experimental measurements.
 - It has been pointed out that microcells and femtocells layouts might significantly increase sharing opportunities.
- Verification of compliance with sharing conditions has been tested on-field. It emerged that proper measurement procedures and setup may be challenging.
- Tests on channel evacuation were realised considering a possible incumbent PMSE user requesting a channel for its operations in a given location.
 - The evacuation time is always below 40 seconds





Future Directions

The pilot allowed to verify the possibility of a shared use of the 2.3-2.4 GHz band to cater for the ever-increasing request of broadband wireless connectivity.

- This concept can be extended to other portions of spectrum. The first obvious candidate for this is the the 3.4-3.8 GHz band which may already respond to some specific 5G needs, as it provides opportunities for systems requiring large bandwidth.
- In the medium term, tests of 5G-like signals can be performed also at mmwaves, imposing the relevant restrictions (e.g. frequency availability, EIRP limitations) to protect incumbent uses and allow coexistence for non-exclusive uses.





Thanks for your attention!

Doriana Guiducci

Fondazione Ugo Bordoni (FUB) Viale del Policlinico, 147 00161 Roma <u>www.fub.it</u> Tel. +39 051 846854 e-mail: dguiducci@fub.it

